

Simplified Cost Options in Estonian LEADER

Olavi Petron

LEADER experience – well established groups

• 2000-2003 **0,114** M €

• 2004-2006 **1,7** M €

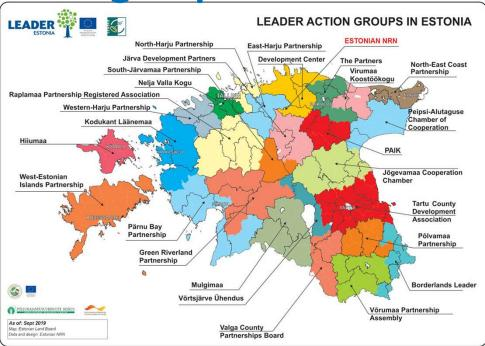
• 2007-2013 **84,8** M €

2014–2022
124 M € – 10% of EAFRD

• 2023–2027 **59,5** M € – 11,5% of EAFRD



ESF+ **7,1** M €



26 CLLD strategies (EAFRD + ESF+)

(European Maritime, Fisheries and Aquaculture Fund - 8 groups - specific fisheries community)

Simplified Cost Options

- LAG support: flat rate
 - 26% of operation costs
 - NO invoices


Project support:

- budget-based lump sum (draft




Paradigmn shift

The focus is not on whether the beneficiary does things only correctly, but rather on whether he also does the right things



Future

- Further simplification
- Unit costs
- Digitalization
- Audit = focus on consulting rather than penalising



SCO in futuure. Author: Al



Thank you!

olavi.Petron@agri.ee